

Sink Phantom Base 26" x 20" – U/M

Kitchen Sinks Code: 5524 900



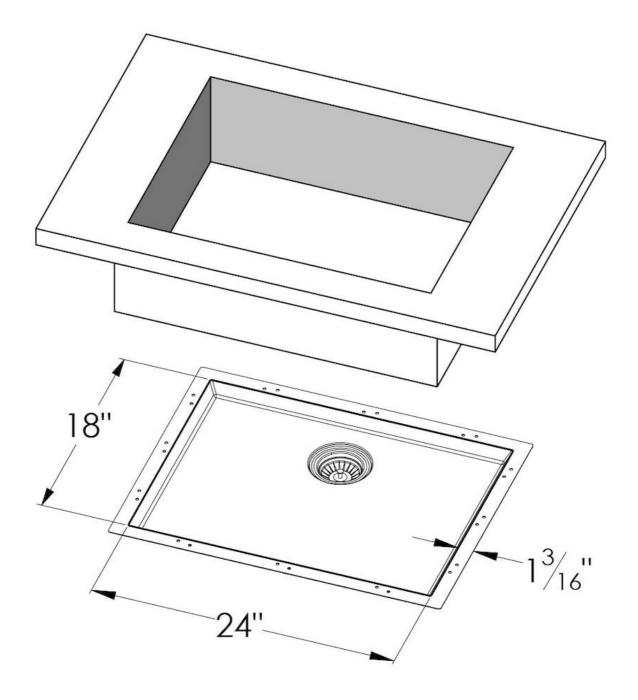
DETAILS

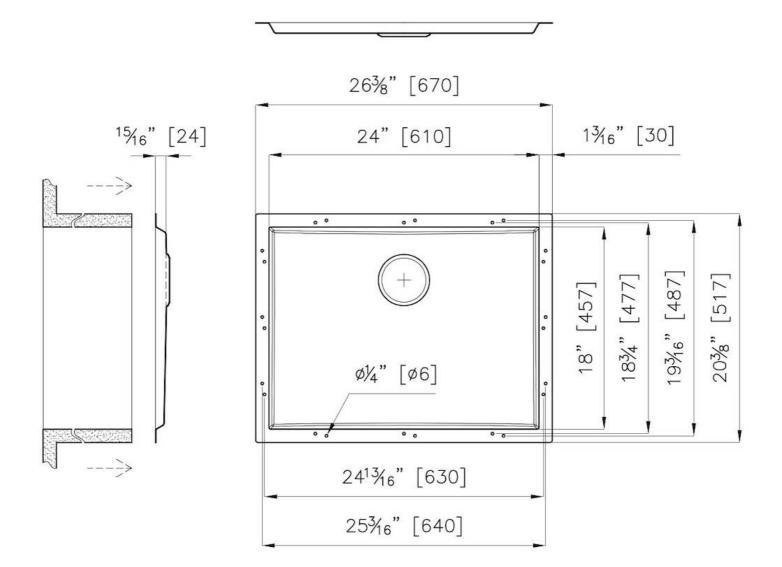
Material	AISI 304 stainless steel
Texture	Foster brushed
Dimensions	26 ^{3/8} " x 20 ^{3/8} "
Standard fittings	Drain Boxed packing
Built-in hole	View technical data sheet
Bowl dimension	24" x 18"
Number of bowls	1 bowl
Waste fitting	3,5" drain

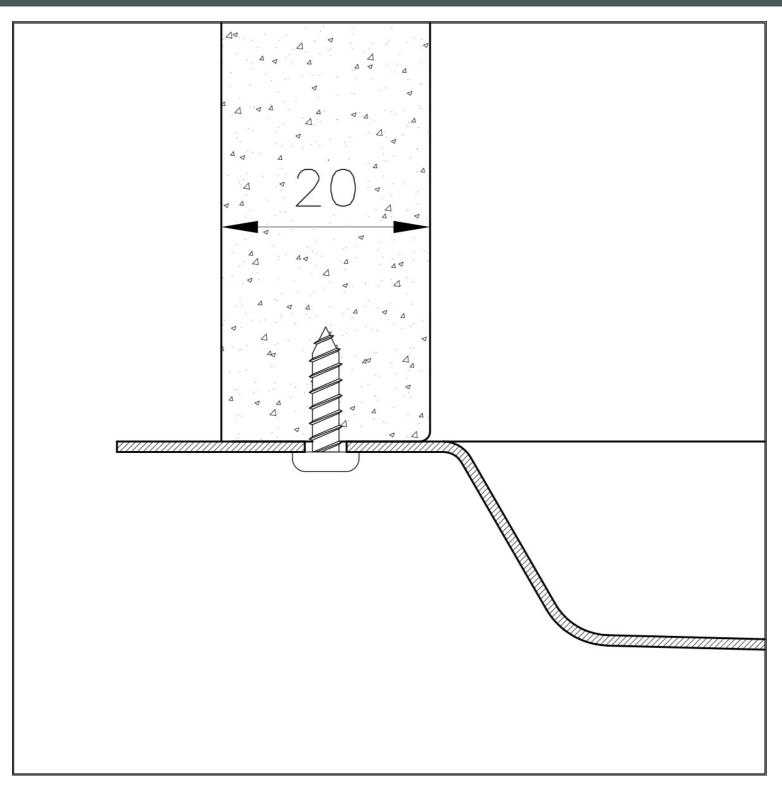
FEATURES

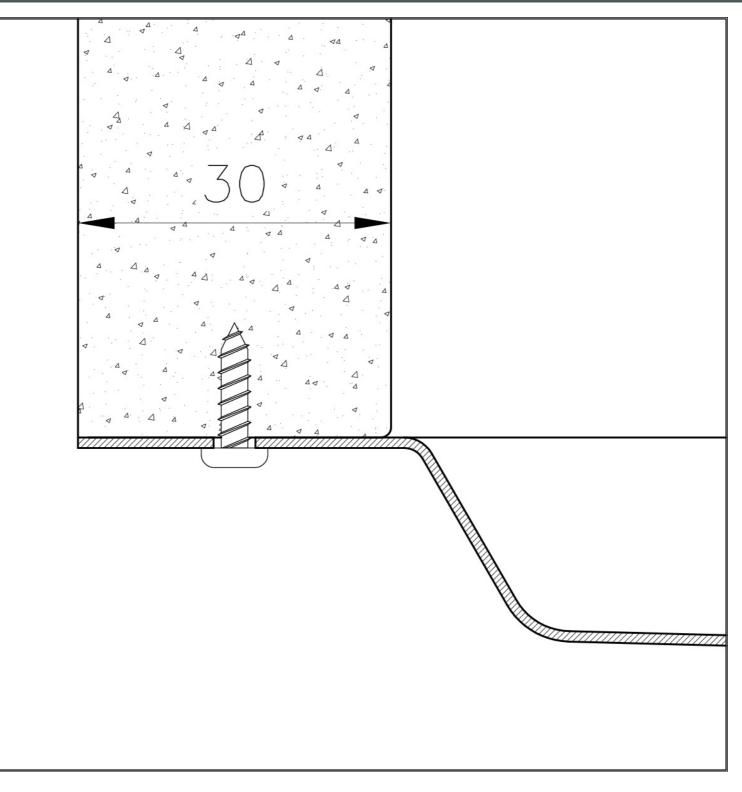
PHANTOM BASE 20-30 mm	The Phantom BASE sink's bottoms are specifically engineered to be coupled with sinks made out of slabs. The perimetric trough makes for a simple and perfect installation. This version of Phantom BASE is meant for slabs of 20mm or 30mm thickness.
PHANTOM BASE WITHOUT WELDING	The steel bottom Phantom BASE solves the problem of water draining of slab sinks, because the slope built into the moulded bottom ensures perfect draining. The radius and sloped profile of Phantom BASE guarantee great practicality and hygiene in everyday cleaning.
High thickness	1.5 mm thick steel. A significant thickness, which guarantees the maximum sturdiness and durability.
Small radius	Bowls with squared shapes with a modern design and an increased capacity, for a minimal aesthetics connected with an extreme practicity.

TECHNICAL DATA









GALLERY



OPTIONAL ACCESSORIES



Waste disposer throat 8669 043

RECOMMENDED PAIRINGS



Faucet Capri 8467 005



Faucet Salina 8487 005



Milano Cooktop 4 burners inLine 7640 900



Milano Induction Cooktop 5 Plate 7390 945